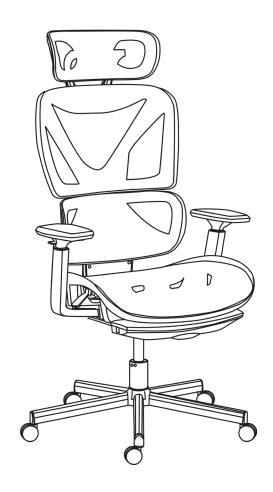


Assembly Guide





UVI Focus PRO

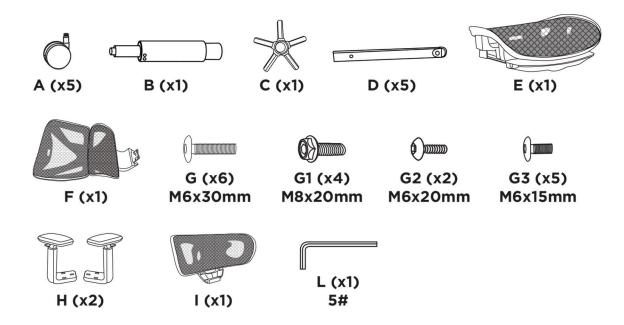
This assembly guide is meant for UVI Focus PRO.

If you have a different model, please check out a different guide!

ATTENTION

- 1) For proper assembly of the chair, we ask you to follow the instructions step by step.
- 2) Before you start the assembly please verify all parts are present.
- 3) Please refrain from using any other tools for the assembly.
- 4) Do not use the chair unless all of the bolts and screws are tight.

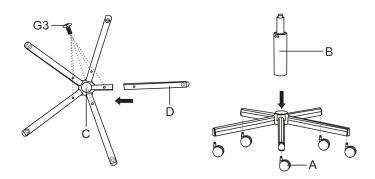
Main Box Contents



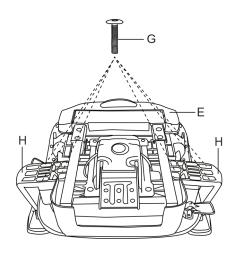
Chair Assembly

1. step:

Assemble the chair base by attaching the legs [D] to the star base [C] with screws [G3]. Then attach the UVI rubberized wheels [A] to the base. When installing, make sure you hear a "click" sound. Next, insert the CLASS-4 [B] lift into the base.



UVI Focus PRO

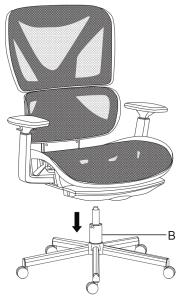


2. step:

Take the UVI seat and turn it upside down. Using screws [G], attach the bottom part of the seat [E] and the armrests [H]. Make sure the screws are tightened sufficiently.

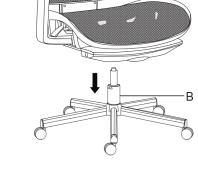
3. step:

Using screws [G1], attach the backrest [F] to the chair seat.



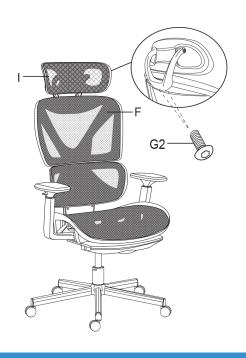
4. step:

Now place the upper part of the chair onto the base with the lift [B]. Once you have assembled both parts together, apply weight to the chair to ensure everything functions as it should.



5. step:

Using screws [G2], attach the headrest [I] to the chair backrest [F]. You have successfully assembled your UVI Focus PRO! Before you start using the chair, take a look at some usage tips!





3 UVI Focus

Safety Measures

Before you start using your new UVI chair, please go carefully over do and don'ts regarding proper usage of the chair.

We strongly suggest that you follow restrictions and use UVI Chairs as intended. This way you will be able to prevent any unnecessary injuries to yourself.

HOW TO USE UVI CHAIR



HOW NOT TO USE UVI CHAIR



If you have any questions regarding your new UVI Chair, we suggest you check out our Frequently Asked Questions at UVI.gg/FAQ.

If you do not find all of your answers there, feel free to contact us via email at info@uvi.gg and we will be more than happy to help you!

We hope your new UVI Focus PRO will bring you a lot of happiness and joy and wish you best of luck in the future! If you want to stay updated with UVI brand news and promotions, please follow our social media accounts and website!

And do not forget to keep your UVI Chair in top shape! For more information on that, please visit our official UVI BLOG or visit UVI.gg/care to get all of required information and latest tips.

Thank you for supporting UVI



